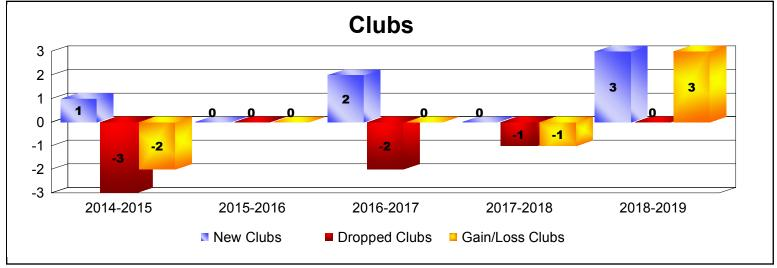
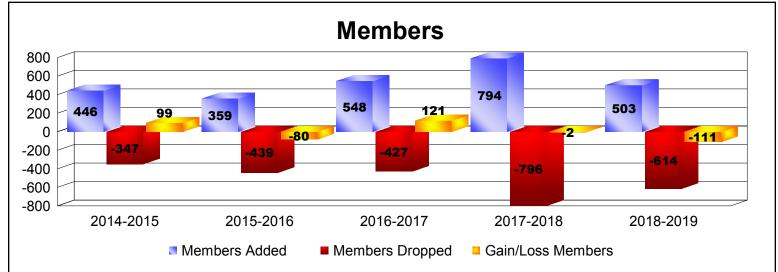
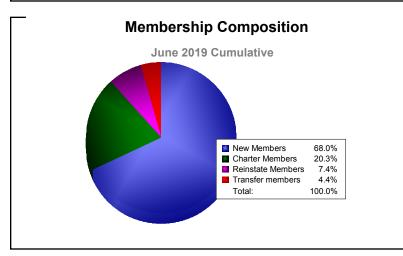
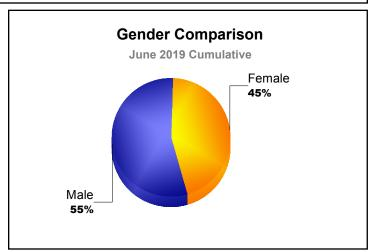
District 300A3 As of June 2019 Cumulative

Year	New Clubs	Dropped Clubs	Gain/ Loss Clubs	New Members	Charter Members	Reinstate Members	Transfer Members	Total Member Added	Total Members Dropped	Gain/ Loss Members
2014-2015	1	-3	-2	382	37	19	8	446	-347	99
2015-2016	0	0	0	330	6	8	15	359	-439	-80
2016-2017	2	-2	0	426	63	45	14	548	-427	121
2017-2018	0	-1	-1	705	9	54	26	794	-796	-2
2018-2019	3	0	3	342	102	37	22	503	-614	-111
Average	1	-1	0	437	43	33	17	530	-525	5









MBR0065 Page 1 of 1 10/3/2019 3:08:38PM